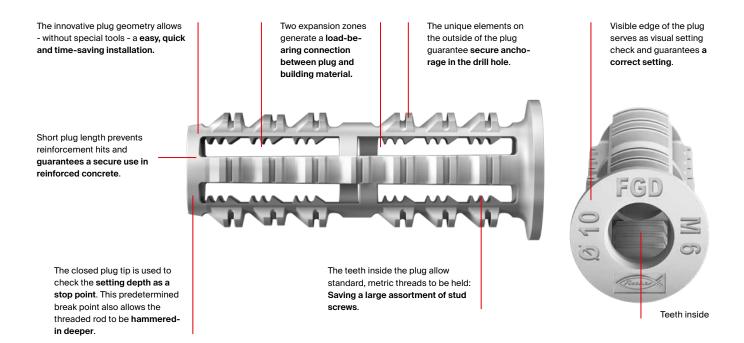


# RodForce FGD.

# The economical hammerset plug - easy and quick fixing of threaded rods.



# Your advantages at a glance

- The short plug length prevents reinforcement hits and guarantees a secure utilization in reinforced concrete.
- The teeth inside the plug allow standard, metric threads to be held.
  This saves a large assortment of stud screws.
- Installation without special tools: The only tool needed to set the plug is a hammer.
- The visible edge of the plug serves as a visual setting check and guarantees the correct setting as well as extra safety.
- Easy to check and adjust: To check the setting depth, the closed plug tip is used as a stop point. This predetermined break point also allows the threaded rod to be hammered-in deeper.

# **Function**

- When hammering-in the threaded rod, the plug expands in four directions as a result of the conical inner geometry.
- The plug is set in pre-positioned installation. This can be done in two different ways: Pre-installation of the threaded rods in the plug with both being hammered into the wall together or pre-inserting of the RODFORCE into the drill hole followed by hammering-in of the threaded rod.
- The teeth in the plug mechanically interlock securely with the metric thread of the threaded rod.
- The unique elements on the outside of the plug brace against the wall of the drill hole.

# **Anchorage substrate**

Suitable for the following building materials:






Solid sand-lime brick Sol

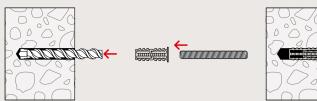
Solid brick

# **Function**

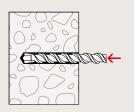


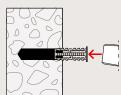
# Installation, Assortment, and Loads.

# **Pre-positioned installation**



# **Pre-inserting installation**



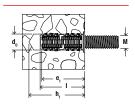






# **Applications**





# **Assortment**

# Threaded rod plug RodForce FGD





		Nominal drill hole diameter	Min. drill hole depth at pre-positioned installation	Plug length	Min. drop-in penetration	Threaded rod	Sales unit
		d <sub>o</sub>	h <sub>1</sub>	1	e <sub>1</sub>	ø x Length	
Item	ArtNo.		[mm]	[mm]	[mm]	[mm]	[pcs.]
FGD 10 M6	542106	10	40	35	33	-	50
FGD 10 M6 TR 60	542108	10	40	35	33	M6 x 60	25
FGD 12 M8	542111	12	40	35	33	-	50
FGD 12 M8 TR 60	542113	12	40	35	33	M8 x 60	25

# Loads

Threaded rod plug RodForce FGD									
Highest recommended loads 1) of an sir	ngle anchor. The given loads are va	lid for machine screws or	threaded rods with the specified thread s	ize.					
Туре			FGD 10 M6	FGD 12 M8					
Thread size		[mm]	М6	M8					
Recommended load in the respective building material F <sub>rec.</sub> <sup>2)</sup>									
Concrete	≥ C20/25	[kN]	0,31	0,36					
Solid sand-lime brick	≥ KS 12	[kN]	0,31	0,36					
Solid brick	≥ MZ 12	[kN]	0,19	0,33					

<sup>&</sup>lt;sup>1)</sup> Required safety factors are considered. <sup>2)</sup> Valid for tensile load, shear load and oblique load under any angle.



# www.fischer-international.com















# fischer stands for

Fixing Systems Automotive fischertechnik Consulting LNT Automation

fischerwerke GmbH & Co. KG Klaus-Fischer-Straße 1 · 72178 Waldachtal Germany

T +49 7443 12-0

 $\textbf{www.fischer-international.com} \cdot info@fischer.de$